

Richard Medina, Sr. Hazardous Materials Program Manager
W-B1
February 28, 2024



Outline

- Pre-Inspection Preparation
- On-Site Inspection Procedures
- Evaluation of a Haz Waste Label
 - Components of a Haz Waste Label
 - Components of a Universal Waste Label
- Dangers and Hazards during an Inspection
- The Good, The Bad The Ugly
- Follow-up & Overview



Pre-Inspection Preparation

- Importance of preparing for inspections
 - Compliance Assurance
 - Risk Mitigation
 - Efficiency & Organization
 - Employee Training & Awareness
 - Practicing Proactive Approach to Conducting Inspections.



Hazard Recognition

- Pre-plan your inspection
 - Identify any known exposure to hazards
- Survey your work area when you arrive
 - Pick a path
- Select the appropriate PPE
- Situational Awareness
- Report threats of injury to site personnel & your Supervisor immediately





Personal Protective Equipment (PPE)





















- Examination of Hazardous Waste Storage Areas
 - Have site personnel escort you to the hazardous storage waste areas
 - Not all facilities are designed the same, ask questions.
 - This is a good opportunity to evaluate the overall cleanliness of the area, good separation, compatible containers and clearly marked labeling
 - It is ok to be unsure, ask and document, seek help



- Arrival and Initial Assessment
 - Download Site Map from CERS

lazardous Materials Business Plan Map	Pg of	
acility Name:	Facility Address:	Date:
mergency Contact Name:	Phone Number:	Dutc.
		∧
		Nort



- Exam and observation of Hazardous Waste Storage Areas
- Evaluation of Labeling
- Documentation Practices
 - Manifest
 - Training
- Determination of Accumulation Time Limits



- During Inspections you may encounter a variety of non-compliance items:
 - Leaking containers
 - Missing labels
 - In-compatible containers
 - Lack of aisle space / adequate separation



Evaluation of a Haz Waste Label





Evaluation of Labeling

- "Hazardous Waste"
- CA CCR Title 22 statement "....."
- Waste Generator Address
- EPA ID
- Manifest Tracking No.
- Contents
- Physical State
- Hazard Properties
- DOT Shipping Name

STATE AND FED IF FOUND, CON' AUTHORITY, TH	ERAL LAWS PR FACT THE NEARES IE U.S. ENVIRONM IIA DEPARTMENT	OHIBIT IMP ST POLICE OF ENTAL PROT	VASTE ROPER DISPOSAL R PUBLIC SAFETY ECTION AGENCY BSTANCE CONTROL
NAME:		PHOP	NE:
CITY:		STATE:	ZIP:
EPA		MANIFEST	
ID NO.:	TI		
EPA WASTE			
CONTENTS, COM	and the second description of the second		
PHYSICAL STATE:	HAZARDOUS PRO		LAMMABLE TOXIC
Diominion Line	DLE W		NO. WITH PREFIX



- Words "Hazardous Waste" & Statement
- 22 CCR § 66262.32 Marking
- (2) On and after September 5, 2006, before transporting hazardous waste or offering hazardous waste for transportation off-site, a generator shall mark each container of 119 gallons or less used in such transportation with the following words and information displayed in accordance with the requirements of 49 Code of Federal Regulations section 172.304:
- HAZARDOUS WASTE-State and Federal Law Prohibit Improper Disposal. If found, contact the nearest police or public safety authority, the U.S. Environmental Protection Agency or the California Department of Toxic Substances Control.



- 22 CCR § 66262.32 Marking
 - Generator's Name and Address
 - Generator's EPA Identification Number
 - Manifest Tracking Number
 - EPA ID
 - Cal EPA ID



- Accumulation Start Date
- 22 CCR § 66262.34 Accumulation Time
- (f)(1) the date upon which each period of accumulation begins shall be clearly marked and visible for inspection on each container and portable tank;
- (3)(A) composition and physical state of the wastes;
- (3)(B) statement or statements which call attention to the particular hazardous properties of the waste (e.g., flammable, reactive, etc.);
- (3)(C) name and address of the person producing the waste.



- Generator Address
- Physical State
- Accumulation Start Date
- Hazard and Composition of Hazardous Waste
- Universal Waste or Recycled Classification

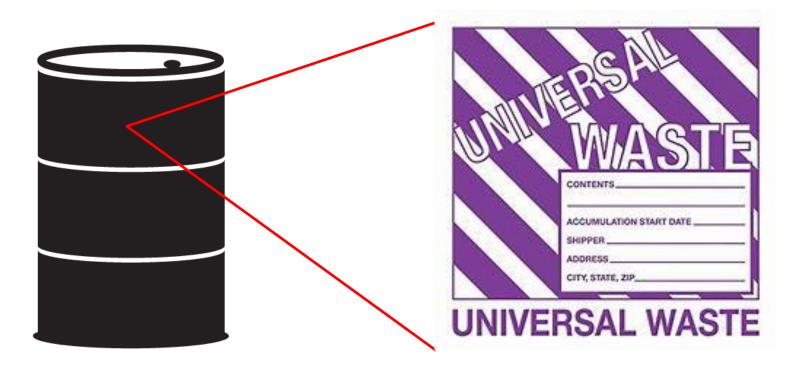


Recyclable Hazardous Waste

- 22 CCR § 66266.2 List of Recyclable Hazardous Wastes
- Lead Acid Batteries
 - 22 CCR § 66266.81 Requirements
 - (a) talks about quantity and time and utilizing a manifest or bill of lading for tracking and recordkeeping (3 years 22 CCR § 66262.40)
 - (b) (c) & (d) talk about the handling, storage and transporting of damaged lead acid batteries.



Evaluation of U-Waste Label





Evaluation of Labeling

22 CCR § 66273.34 Labeling & Marking

- "Universal Waste"
- Universal Waste—Battery(ies
- Universal Waste—Mercury Containing Equipment,
- Universal Waste—Lamp(s)
- Universal Waste Electronic Device(s)
- Universal Waste CRT(s)
- Universal Waste CRT Glass
- Universal Waste-PV module(s)
- Consolidate Universal Waste—Electronic
 Device(s)/Universal Waste—CRT(s)/Universal Waste--CRT Glass.





Dangers and Hazards during Inspections

- Chemical Exposure Risks
- Physical Hazards (e.g., Fire, Explosions)
- Environmental Contamination
- Containers shall have no evidence of leakage, spillage or damage


















































26th California Unified Program Annual Training Conference February 26-29, 2024




















26th California Unified Program Annual Training ConferenceFebruary 26-29, 2024









Follow-Up Actions

- Documentation of Findings
- Corrective Actions and Recommendations
- Try to correct as many violations during the inspection
- Consider enforcement measures if necessary
- Always perform a de-brief at the end of your inspection



Conclusion

- Pre-inspection
- Inspection Procedures
- Importance of Proper Hazardous Waste labeling
- Sample Sites





Any Questions?

Richard Medina, Sr. Hazardous Materials Program Manager, County of Inyo rmedina@inyocounty.us (760) 920-8884

